

Heather Chevrefils

Assistant Chief Administrative Officer

(204) 367-8483

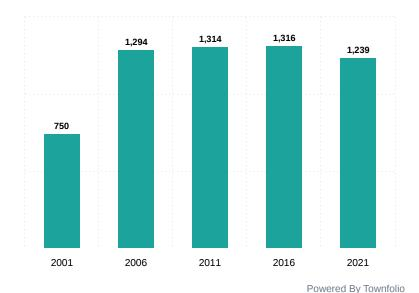
□ asstcaopvpf@mymts.net

Our Story

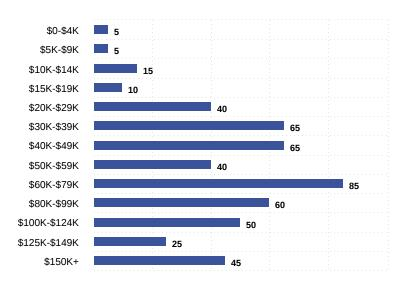
This picturesque area is surrounded by beauty and wonder, from the hydro dams to the rich forest to the sandy beaches, there is something for every enthusiast. Located just 132 km northeast of Winnipeg, MB it is a quick retreat from city life. A multitude of beaches and quiet living are available in the surrounding areas. You can acquire all of the supplies you may need from grocery outlets for cabin living or stay overnight in one of the various lodgings. Fishing, hunting and snowmobiling are just a few of the things that draw the tourists to this community.



| Population |



Household Income



Powered By Townfolio

Key Metrics



Total Population
1.239



Total Number of Visible Minorities



Median Household Income

53,632



Median Age 39.2

Key Metrics



number of indigenous population 700





% of Female Population 51.63



%of Male Population 48.37

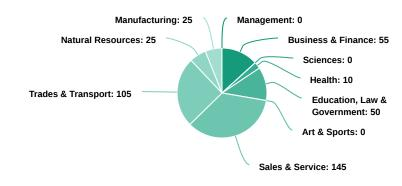


Largest Age Cohort Ages 0-4

Labour Force By Industry

Public Administration: 25 Other: 10 Other: 10 Mining: 30 Accommodation: 50 Arts & Entertainment: 10 Health Care: 60 Education: 40 Administration: 10 Professional Services: 10

Labour Force By Occupation



Powered By Townfolio

Powered By Townfolio

Key Metrics

Total Labour Force



415



Participation Rate

56.6%



Employment Rate

48.8%

Unemployment Rate



Largest industry by occupation

Largest industry

labour force

Retail

Key Metrics

Sales & Service



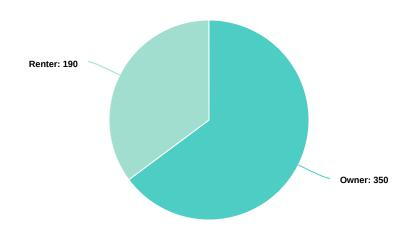
Small industry by labour force

Agriculture



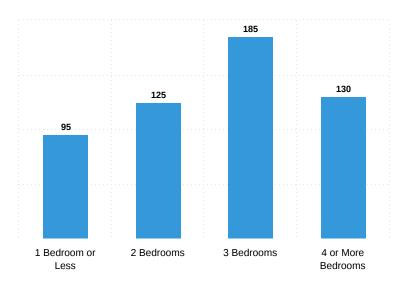
Small industry by occupation Health

Home Ownership



Powered By Townfolio

Dwellings by Bedroom



Powered By Townfolio

Key Metrics



Number of Renters 190



Most Popular Dwelling Size 3 Bedrooms



Number of **Home Owners**

350



Least Popular **Dwelling Size**

1 Bedroom or Less

Key Metrics



Average Rents 2016

N/A



Construction Period

10



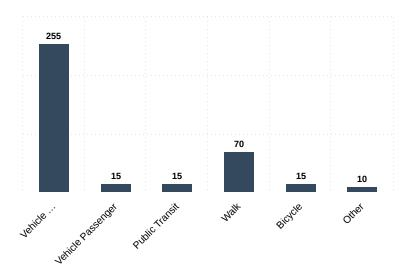
Housing Prices 2016

162,000

Vacancy Rates N/A



Modes of Transportation



Powered By Townfolio

Commute Times

Key Metrics



Most Used Transportation Vehicle Driver



Residents Who Work Locally



Vehicle Drivers **67.11**%

Busiest Time

On Roads

8:00AM -

8:59AM

Key Metrics



Residents Driving Outside Region





Residents Using Public Transit(%) 0.00%



Residents Driving Outside Province

20





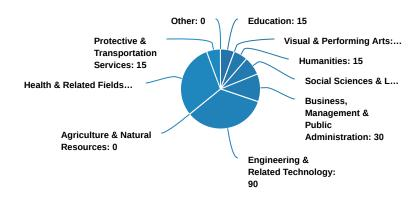
Residents Using Bicycle(%)

Education

University: 20 Below Degree: 15 No Certificate: 240 College: 160 Apprenticeship: 75 High School: 510

Powered By Townfolio

Major Field of Study



Powered By Townfolio

Key Metrics



Dominant Level of Education **High School**



Most Popular Educational Destination Canada



Most Popular Field of Study **Engineering**



Least Popular Field of Study **Education**

Key Metrics



Study in Health Field 30.19%



Study in **Mathematics** 0.00%



Study in Agriculture Field 0.00%





11.32%